
#### Pet Projects

# Handy HORSE Projects

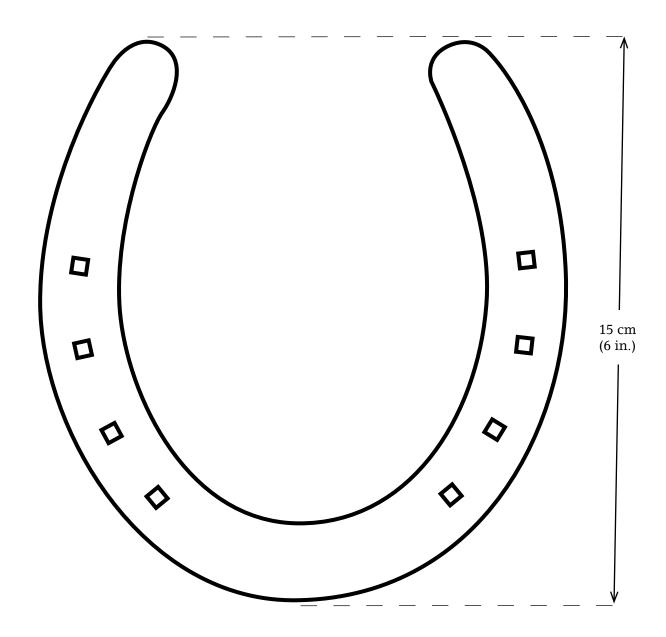
Templates

These templates are for use with the book **Handy Horse Projects**. They are free to download, print and copy.



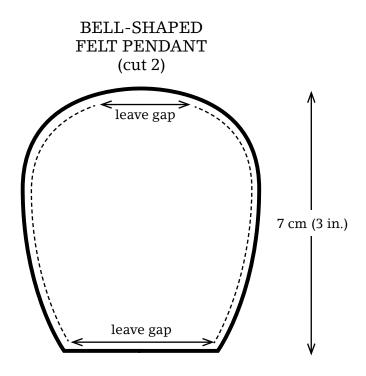
# Three ways with old horseshoes (Page 8)

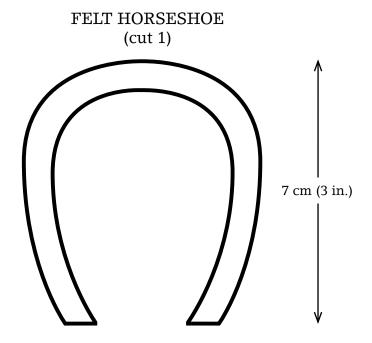
If you haven't got any real horseshoes to hand, you can use this template to make some out of cardboard instead.



#### Pendant keyholder (Page 12)

Print these templates and follow the book instructions to make your pendant key holder.





Also cut a third piece of felt using this template as the horseshoe part of the key holder.


## Horse notepaper and cards (Page 16)

Choose a template. Print it out at whatever size you need and follow the book instructions to make your decorative stationery.

Pet Projects © Capstone Global Library Ltd

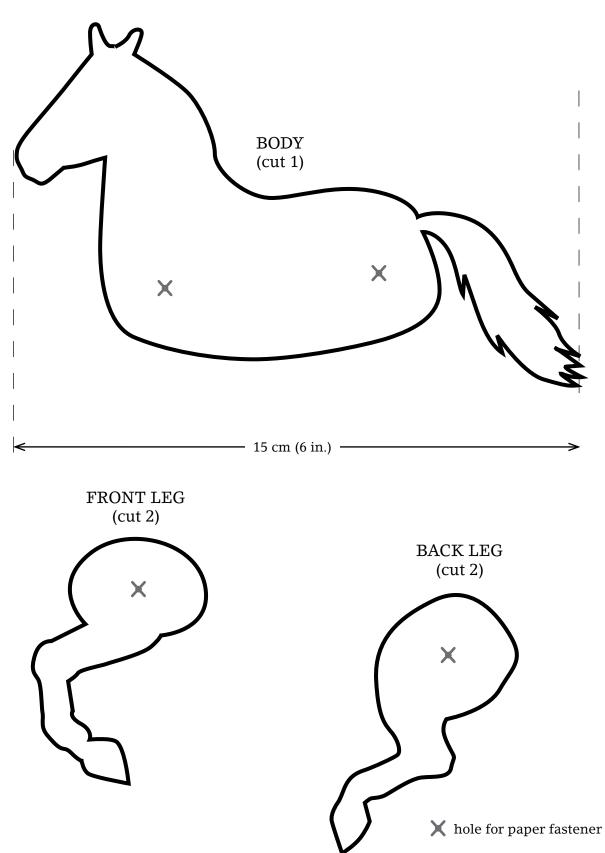
# Horse notepaper and cards (Page 16)

Continued ...




### Galloping horses (Page 18)

Print these templates and follow the instructions to make your own herd of galloping horses.



## Pony pottery (Page 20)

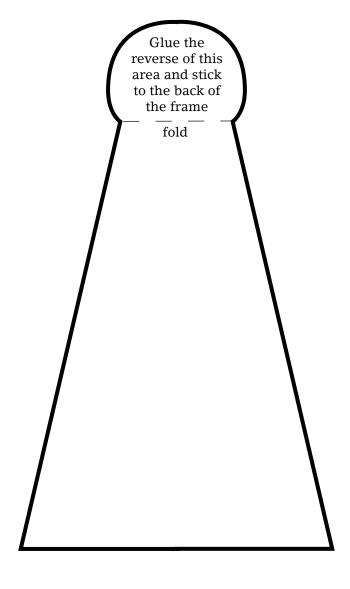
Choose a template. Print it out at whatever size you need and follow the book instructions to make your pretty pony pottery.



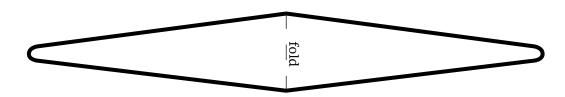
#### At the stable door (Page 22)

Print these templates and follow the book instructions to make your stable door picture frame.

PICTURE FRAME STAND (cut 1)




STABLE DOOR HINGE (cut 2)




# Rosette cupcakes (Page 28)

If you don't have a cookie cutter, use these templates to decorate your fondant icing rosettes.



ROSETTE CENTRE (cut 1)



RIBBON (cut 2)

