


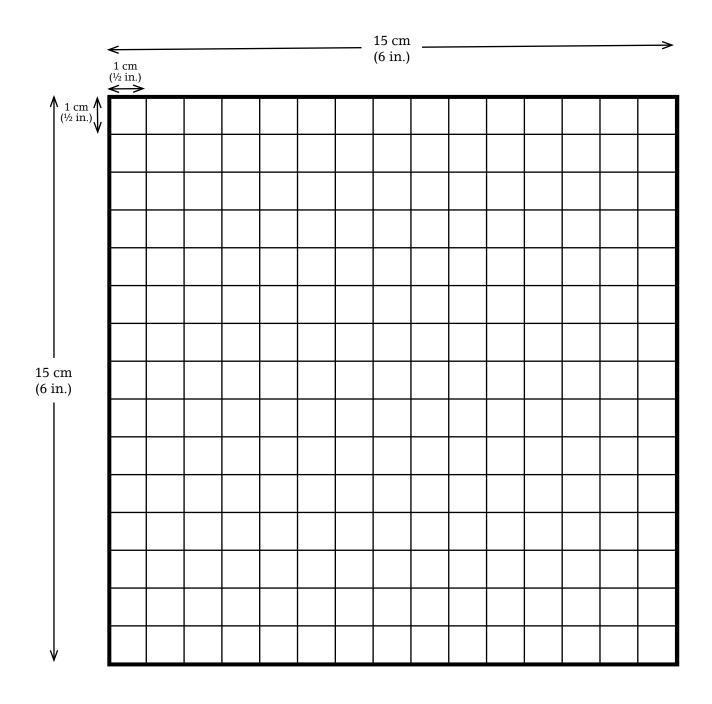


Designer



Doggy drawings (Page 18)

Print this grid on to clear plastic film and follow the book instructions to create a perfect dog portrait.




Pet placemat (Page 22)

Choose a template. Print it out at whatever size you need and follow the book instructions to make your doggy designs.

T

Pet placemat (Page 22)

Continued ...



Muddy pawprints (Page 23)

Print this template out and follow the book instructions to make your paw-print wall decoration.



Pom-pom mania (Page 24)

Pom-pom template size can vary according to size of the pom-pom you would like to make. This one has a diameter of 7 cm (2³/₄ in.).

