

Katy Hudson Picture Books















HELP HEDGEHOG GET HOME!

Can you help hedgehog find his way through the corn maze?




DESIGN YOUR PERFECT PUMPKIN HOUSE





COLOUR THEM IN!





FRIENDS ARE THE BEST! Do you have a special or imaginary friend? Draw a picture of them here! ----What makes them such a great friend?

SHARE TREATS WITH FRIENDS

There are lots of blackberries growing around Hedgehog's new home.

Make these simple Blackberry Cupcakes and share them with friends.

INGREDIENTS:

- 120 grams of flour
- 120 grams of caster sugar
- 1 teaspoon of baking powder
- 240 grams of butter
- 240 grams of blackberries
- 4 large eggs
- 1 teaspoon of vanilla extract

DIRECTIONS:

Ask an adult for help making these cupcakes.

- 1. Heat the oven to 180°C and line two cupcake tins with paper cupcake cases.
- 2. Rinse the blackberries.
- 3. Put the flour, caster sugar, baking powder, butter, eggs and vanilla extract in a big bowl.
- 4. Mix with an electric whisk.
- 5. Add the blackberries and stir in with a wooden spoon.
- 6. Spoon the mixture into the paper cases.
- 7. Put in the oven and bake for 20-25 minutes or until golden.
- 8. Enjoy with your favourite people!